

# **Robert Gray M.S.**

Grades 6-12 2018-19



Report created by Panorama Education





#### Summary

Topic Description	Results	Comparison	
Bullying	84%	<ul><li>84% Middle School</li><li>86% Portland Public Schools</li></ul>	
<b>Engagement</b> How attentive and invested students are in class.	23%	<ul><li>22% Middle School</li><li>21% Portland Public Schools</li></ul>	
School Climate Perceptions of the overall social and learning climate of the school.	35%	<ul><li>33% Middle School</li><li>37% Portland Public Schools</li></ul>	
<b>School Safety</b> Perceptions of student physical and psychological safety at school.	54%	<ul><li>53% Middle School</li><li>58% Portland Public Schools</li></ul>	
Sense of Belonging How much students feel that they are valued members of the school community.	33%	<ul><li>35% Middle School</li><li>34% Portland Public Schools</li></ul>	
<b>Teacher-Student Relationships</b> How strong the social connection is between teachers and students within and beyond the classroom.	51%	<ul><li>48% Middle School</li><li>48% Portland Public Schools</li></ul>	

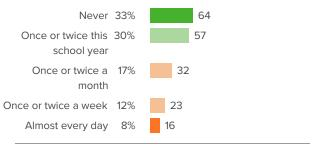
196 responses



#### Bullying

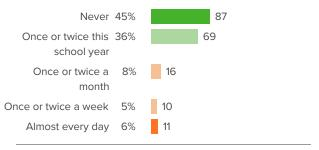
Your average			
<b>84%</b> 196 responses	School Type average: District average:	84% 86%	Middle School Portland Public Schools
How did people respor	d?		

Q.1: During this school year, how often has any student bullied you by making fun of you, calling you names, or insulting you in a hurtful way?



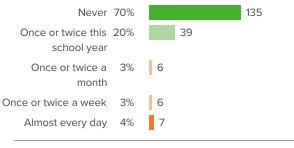
Favorable: 63%

Q.2: During this school year, how often has any student bullied you by spreading rumors about you or making others dislike you?



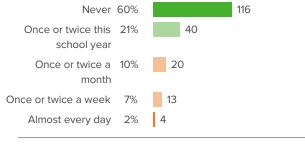
Favorable: 81%

#### Q.3: During this school year, how often has any student bullied you by threatening you with harm?



Favorable: 90%

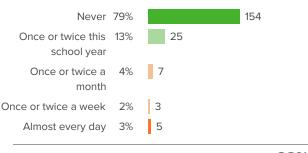
Q.4: During this school year, how often has any student bullied you by pushing you, shoving you, tripping you, or spitting on you?



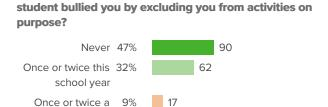
Favorable: 81%



Q.5: During this school year, how often has any student bullied you by trying to make you do things you did not want to do, for example, give them money or other things?



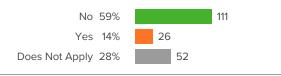
Favorable: 92%



Q.6: During this school year, how often has any

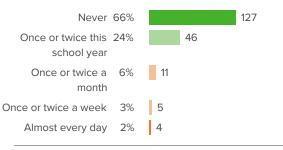


Q.8: If you were bullied in school this year, did you ever think it was related to... YOUR race?



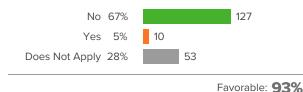
Favorable: 81%

Q.7: During this school year, how often has any student bullied you by destroying your property on purpose?

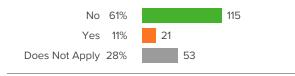


Favorable: 90%

Q.9: If you were bullied in school this year, did you ever think it was related to... YOUR religion?



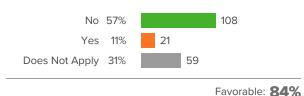
Q.10: If you were bullied in school this year, did you ever think it was related to... YOUR ethnic background or national origin-for example, people of Hispanic origin?



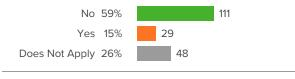
Favorable: 85%



Q.11: If you were bullied in school this year, did you ever think it was related to... Any disability you may have--such as physical, mental or developmental disabilities?

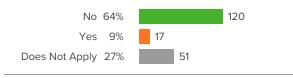


Q.12: If you were bullied in school this year, did you ever think it was related to... YOUR gender?



Favorable: 79%


Q.13: If you were bullied in school this year, did you ever think it was related to... YOUR sexual orientation--by this we mean gay, lesbian, bisexual or straight?



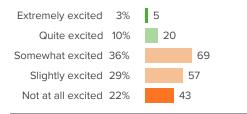
Favorable: 88%



#### Engagement

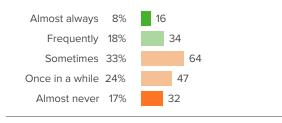


#### Q.1: How excited are you about going to your classes?



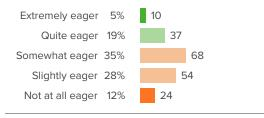
Favorable: 13%

### Q.2: How often do you get so focused on activities in your classes that you lose track of time?



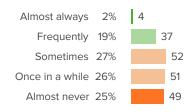
Favorable: 26%

#### Q.3: In your classes, how eager are you to participate?



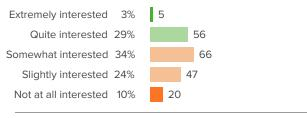
Favorable: 24%

## Q.4: When you are not in school, how often do you talk about ideas from your classes?



Favorable: 21%

#### Q.5: Overall, how interested are you in your classes?



Favorable: 31%

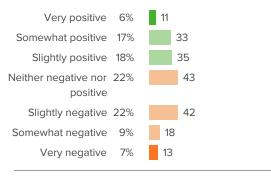
## PANORAMA

#### **School Climate**

Your average			
35%	School Type average: <b>3</b>	33%	Middle School
196 responses	District average: <b>3</b>	37%	Portland Public Schools

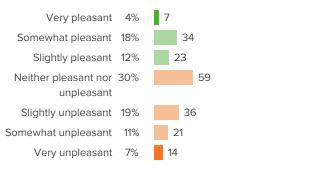
How did people respond?

## Q.1: How positive or negative is the energy of the school?



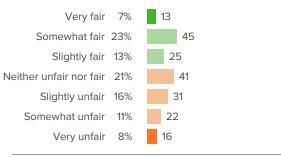
Favorable: 41%

## Q.2: How pleasant or unpleasant is the physical space at your school?



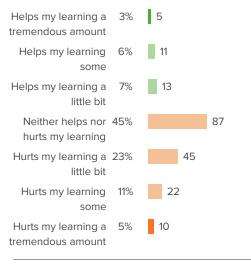
Favorable: 33%

## Q.3: How fair or unfair are the rules for the students at this school?



Favorable: 43%

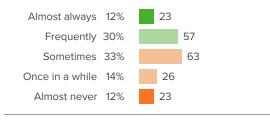
Q.4: At your school, how much does the behavior of other students hurt or help your learning?



Favorable: 15%



### Q.5: How often do your teachers seem excited to be teaching your classes?



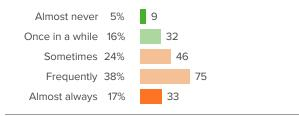
Favorable: 42%



#### **School Safety**

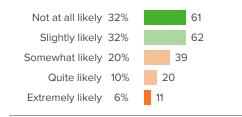


Q.1: How often are people disrespectful to others at your school?



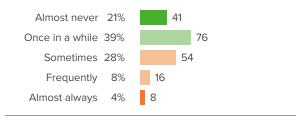
Favorable: 21%

# Q.3: How likely is it that someone from your school will bully you online?



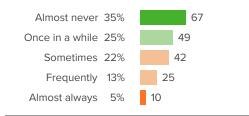
Favorable: 64%

## Q.2: How often do students get into physical fights at your school?



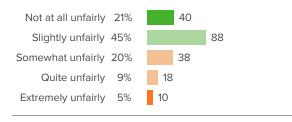
Favorable: 60%

## Q.4: How often do you worry about violence at your school?



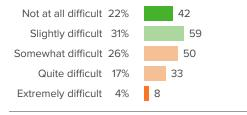
Favorable: 60%

## Q.6: At your school, how unfairly do the adults treat the students?



Favorable: 66%


**Q.5:** If a student is bullied in school, how difficult is it for him/her to get help from an adult?



Favorable: 53%

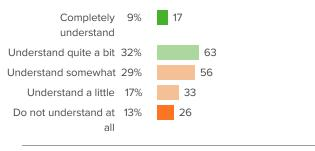


#### **Sense of Belonging**



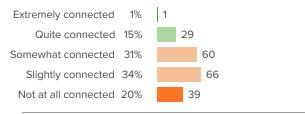
How did people respond?

Q.1: How well do people at your school understand you as a person?



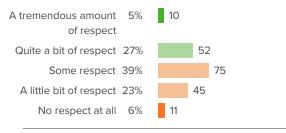
Favorable: 41%





Favorable: 15%

## Q.3: How much respect do students in your school show you?



Favorable: 32%

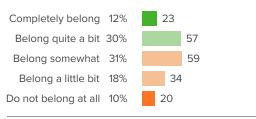
Q.4: How much do you matter to others at this school?

Matter a tremendous amount	10%	19
Matter quite a bit	28%	55
Matter somewhat	30%	58
Matter a little bit	19%	36
Do not matter at all	13%	25

Favorable: 38%



## Q.5: Overall, how much do you feel like you belong at your school?



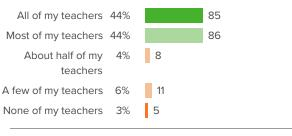
Favorable: 41%



#### **Teacher-Student Relationships**

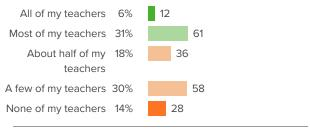


## Q.1: How many of your teachers are respectful towards you?



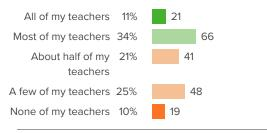
#### Favorable: 88%

## Q.2: If you walked into class upset, how many of your teachers would be concerned?



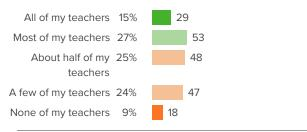
Favorable: 37%

Q.3: If you came back to visit class three years from now, how many of your teachers would be excited to see you?



Favorable: 45%

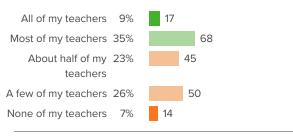
Q.4: When your teachers ask how you are doing, how many of them are really interested in your answer?



Favorable: **42%** 



### Q.5: How many of your teachers would you be excited to have again in the future?



Favorable: **44%** 

191



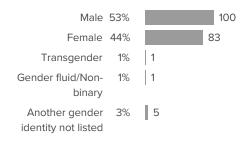
#### **Background Questions**

How did people respond?

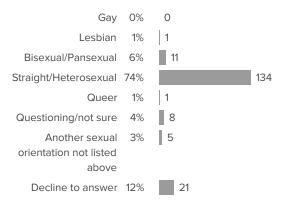
#### Q.1: What grade are you in?



Q.2: Below is a list of terms that people often use to describe their gender. How do you describe your gender?



Q.3: Below is a list of terms that people often use to describe their sexuality or sexual orientation. How do you describe your sexuality or sexual orientation?



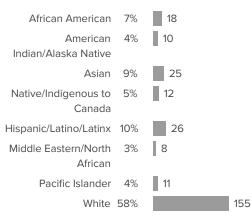
#### Q.4: Please select the race/ethnicity that you most identify with.

African American	4%	8	
American Indian/Alaska Native	2%	4	
Asian	6%	11	
Native/Indigenous to Canada	1%	1	
Hispanic/Latino/Latinx	9%	16	
Middle Eastern/North African	1%	1	
Pacific Islander	2%	4	
White	76%		143





#### Q.5: What races/ethnicities do you consider yourself? Please mark all that apply.



Q.6: Are you enrolled in an immersion program at this school?

